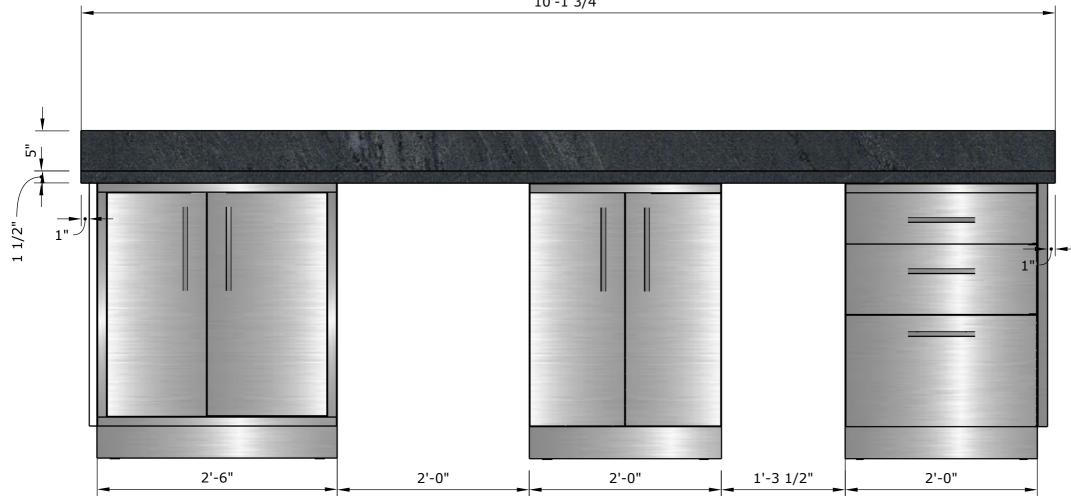



## **2021\_05\_20 bar counter layout drawings** Date Created: May 5, 2021 Date Modified: May 28, 2021



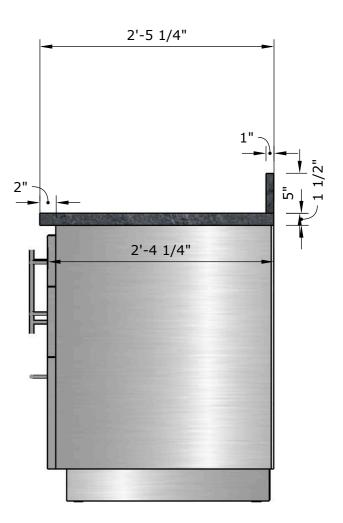


10'-1 3/4"

## 2021\_05\_20 bar counter layout

drawings Date Created: May 5, 2021 Date Modified: May 28, 2021

## SCALE: 1'' = 1' WHEN PRINTED TO 11x17



 cutout locations to be validated on-site with actual sink and fixture